

# **10 NEW(?) WAYS to boost speed** Keynote at 220 Tri Show 2014



















### I.Actually train like you're asked

TRAINING - only adds to genetic endowment

There's no short cut, "secret interval" or sweet-spot.

e.g. Elites/Top A/G train 20-35/10-18h; 600-900/800-1200h p.a; x10yrs+

Even during research, when coached professionally or paying for "coaching" people fail to do what is actually asked of them

e.g. swim session: drill or effort or bad habit pointed-out... do as prescribed ("is this the best I can be doing")

### Do what is asked (skill, effort, duration)



## 2. Drop the magic potions

NUTRITION - bigger gains & losses than many perceive

Good diet + the right sports nutrition products = better gains e.g. low glycogen; protein timing; creatine augmentation, nitrates

No one has bottled a champions elixir (legally!)

Simplicity is the eventual goal not complex neurosis

PROVEN PRODUCTS: Carbs, caffeine, recovery drinks & colostrum

### Keep nutrition simple, high-quality + prove add ons

26 autors



## 3. Keep tech simple

TECHNOLOGY - you can and should use as close to pro level kit as you can afford

You can improve performance through technology or as a podcast listener termed it "Kit Doping"

But keep it at YOUR level of understanding, organisational ability & upkeep (e.g. HRM in box, tires you can't change, shoes past "safe" cushioning)

AIM FOR: Googles that don't fog, best tires you can afford 23-25mm plus springy training & racing run shoes

Use but don't confuse yourself with top level equipment



## 4. Cut the junk out

Do base <80% HRmax or quality. >86%, ideally 88-90% of max

Not base effort turns into competition or "too slow for me" mentality

- World Conf Science of Tri - UK OD National Squad Swim25%, Cyc55%, Run20% of volume ~70% of this below race pace.

- Olympic Distance Top 10 Olympian (2012) - published 2013 >75% training in Zone 1 Swim74% Cyc88% Run85% in Z1


#### Cut junk training "reactions" for flexible planning of targeted sessions



## 5. FEED THE MACHINE

- Good Sleep is central to development
  It's all about ability, consistency and "ABSORBING"
  Elites 10-12h/d and Amateurs 50-hour per week aim
- Make daily wholefood nutrition a natural habit:
  e.g. slow release carbs, real-food proteins, quality fats
  Don't try to be perfect just remember YAWYEAD
  (You Ar What You Eat And Drink)
- Body Work must focus on your imbalances
  e.g. poor shoulder mobility, leg tightness or cramping
  Its finding the right expert that is the challenge body map


#### Feed The Machine: sleep, nutrition & bodywork



## 6. Train/Taper/Race/recover

- Make recovery a part of your weekly plan:
  e.g. lighter days (low ZI technique), transition training, non-training days, alternative non-competitive sports - plan
- Use realistic training volume (8hrs; 220 Reader Survey)
  Don't get hooked on a number it will vary: 8, 10, 12, 6
  The training bank builds your fitness over time.
  It's all about ability, consistency and "ABSORBING" plan
- Don't go OTT after season
  Less is gained Oct to Dec, more from Feb to April.
  Aim 60%-75% of volume you intend to peak at Mar-July

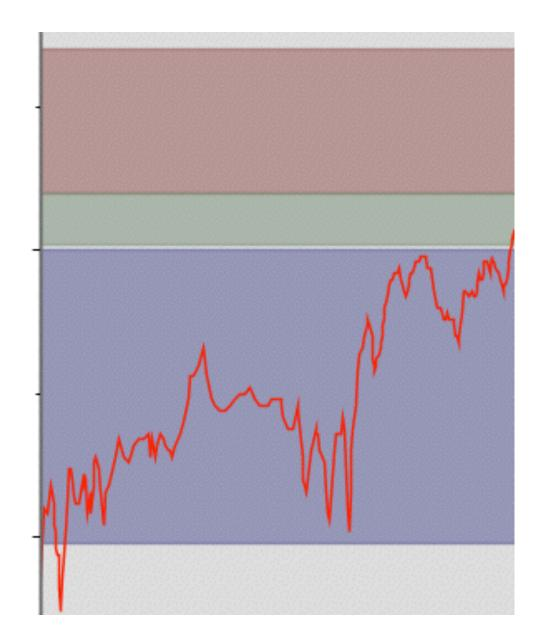
#### Stimulate+Recover=Improve on a 3:1 or 2:1 plan



### 7. WARM UP PROGRESSIVELY

- Take time and the right route:
  e.g. flat cycle before hills, easy run before meeting group
  >10mins before hitting upper Z1
  Too soon to upper Z1 (or Z2!) and it signals stress
- Reduce average speed focus to relax the warm up e.g. turn off speed, Strava, average Power Relax this is the transition into "exercise land"
- Factor pre-race patterns to include warm up e.g. turbo next to car, swim bands, into water swimming

#### Warm up properly (10-20mins) training or racing



## 8. NEVER GET COLD (2nd Rule of Fit Club)

- Never get cold prior to training:
  e.g. dress warm (Dryrobe), aim to peel of layers
  It's not about having shorts on in 5-degrees and hail
- Use clothing to vent heat but be warm not cold e.g. Gillets, capes, gloves, beanies, legs, arm warmers
- After training wrap up before getting excessively cold e.g. donning clothing whilst ice bathing legs (Ali Brownlee). Diverting energy to keeping warm leaves less for recovery

### #nevergetcold



# 9. Do hard training precisely

- No making it up or fearing what effort can give you: e.g. minute-on, minute-off; proven efforts 4x8mins 90%HRmax
- It will not make up for but ADD to base training e.g. less time does not mean ore effort in base training
- All intervals need to been seen as hard sessions e.g. no point in seeing how it goes.

#### Proper High Intensity Training: 6 x 4'@85%PPO with 2'RI



## 10. this is playtime

- Pros are good at it AND they enjoy it its not a second job - it could hinder it in fact
- Use it to find out about you but not JUST to be the best e.g. there's a bigger reason that winning
- Do you grimace or laugh during training? Are you scaring others from starting or encouraging?

Enjoy it - its your playtime







### Your TAKE AWAY messages:

- Do what is asked (skill, effort, duration)
- Keep nutrition simple but quality
- Don't confuse yourself with equipment
- Cut junk training sessions
- FTM: sleep, nutrition & bodywork
- Stimulate+Recover=Improve
- Warm up properly
- #nevergetcold
- Proper High Intensity Training
- Enjoy it its your playtime

### TOP 10 for 2014

- Fasted and low-carb training
- Beetroot "nitrate" loading
- Aero frame and kit enhancements
- HIT bike intervals for running off bike
- Colostrum & Probiotics
- Hydrotherapy & Compression, Bowen
- Blood profiling/optimisation
- Vitamin D offseason supplementing
- Compression pants, Altitude tents,



## **Questions & Answers**

### **Contact via JBST.com or TwoTwenty Magzine**













